January 2023

Hoboken Market Insights

Hoboken

JANUARY 2023

UNDER CONTRACT

UNITS SOLD

36

\$1.0M

\$849K

33

\$1.0M

\$815K

Total **Properties** Average Price

Median Price

Total **Properties**

Average Price

Median Price

-54%

Decrease From Jan 2022

Increase From Jan 2022

Increase From Jan 2022

Decrease From Increase From Jan 2022 Jan 2022

Increase From Jan 2022

Property Statistics

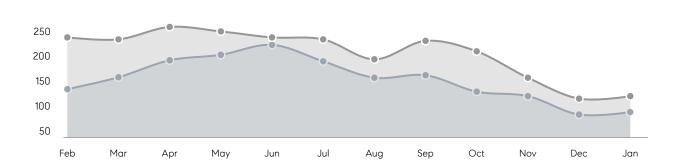
	Jan 2023	Jan 2022	% Change
AVERAGE DOM	41	40	3%
% OF ASKING PRICE	99%	101%	
AVERAGE SOLD PRICE	\$1,016,267	\$989,107	2.7%
# OF CONTRACTS	36	79	-54.4%
NEW LISTINGS	55	111	-50%
AVERAGE DOM	17	32	-47%
% OF ASKING PRICE	97%	99%	
AVERAGE SOLD PRICE	\$1,699,167	\$2,472,500	-31%
# OF CONTRACTS	2	3	-33%
NEW LISTINGS	3	3	0%
AVERAGE DOM	47	40	18%
% OF ASKING PRICE	100%	101%	
AVERAGE SOLD PRICE	\$864,511	\$948,466	-9%
# OF CONTRACTS	34	76	-55%
NEW LISTINGS	52	108	-52%
	% OF ASKING PRICE AVERAGE SOLD PRICE # OF CONTRACTS NEW LISTINGS AVERAGE DOM % OF ASKING PRICE AVERAGE SOLD PRICE # OF CONTRACTS NEW LISTINGS AVERAGE DOM % OF ASKING PRICE AVERAGE DOM % OF ASKING PRICE # OF CONTRACTS	AVERAGE DOM 41 % OF ASKING PRICE 99% AVERAGE SOLD PRICE \$1,016,267 # OF CONTRACTS 36 NEW LISTINGS 55 AVERAGE DOM 17 % OF ASKING PRICE 97% AVERAGE SOLD PRICE \$1,699,167 # OF CONTRACTS 2 NEW LISTINGS 3 AVERAGE DOM 47 % OF ASKING PRICE 100% AVERAGE SOLD PRICE \$864,511 # OF CONTRACTS 34	AVERAGE DOM 41 40 % OF ASKING PRICE 99% 101% AVERAGE SOLD PRICE \$1,016,267 \$989,107 # OF CONTRACTS 36 79 NEW LISTINGS 55 111 AVERAGE DOM 17 32 % OF ASKING PRICE 97% 99% AVERAGE SOLD PRICE \$1,699,167 \$2,472,500 # OF CONTRACTS 2 3 NEW LISTINGS 3 3 AVERAGE DOM 47 40 % OF ASKING PRICE 100% 101% AVERAGE SOLD PRICE \$864,511 \$948,466 # OF CONTRACTS 34 76

Hoboken

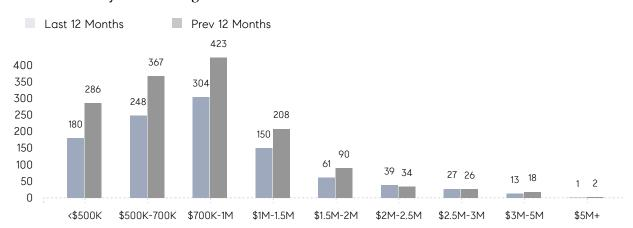
JANUARY 2023

Monthly Inventory

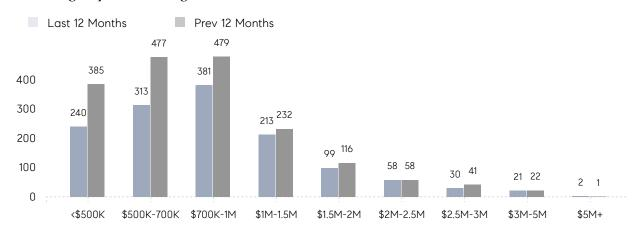




Contracts By Price Range



Listings By Price Range



COMPASS



Compass makes no representations or warranties, express or implied, with respect to future market conditions or prices of residential product at the time the subject property or any competitive property is complete and ready for occupancy or with respect to any report, study, finding, recommendation or other information provided by Compass herein. Moreover, no warranty, express or implied, is made or should be assumed regarding the accuracy, adequacy, completeness, legality, reliability, merchantability or fitness for a particular purpose of any information, in part or whole, contained herein. All material is presented with the understanding that Compass shall not be deemed to provide legal, accounting or other professional services. This is not intended to solicit the purchase or sale of any property. Any and all such warranties are hereby expressly disclaimed. Equal Housing Opportunity.

© Compass. All Rights Reserved. This information may not be copied, used or distributed without Compass' consent.